

LG Web Application Reference Code Guide

Version 1.6 – June 2013

LGDEV-042

Home Entertainment Company LG Electronics, Inc.

Copyright © 2010 LG Electronics, Inc. All Rights Reserved.

Though every care has been taken to ensure the accuracy of this document, LG Electronics, Inc. cannot accept responsibility for any errors or omissions or for any loss occurred to any person, whether legal or natural, from acting, or refraining from action, as a result of the information contained herein. Information in this document is subject to change at any time without obligation to notify any person of such changes.

LG Electronics, Inc. may have patents or patent pending applications, trademarks copyrights or other intellectual property rights covering subject matter in this document. The furnishing of this document does not give the recipient or reader any license to these patents, trademarks copyrights or other intellectual property rights.

No part of this document may be communicated, distributed, reproduced or transmitted in any form or by any means, electronic or mechanical or otherwise, for any purpose, without the prior written permission of LG Electronics, Inc.

The document is subject to revision without further notice.

All brand names and product names mentioned in this document are trademarks or registered trademarks of their respective owners.

About This Document

Purpose

This document describes guide on how to build web-based applications with video playback on LG NetCast

This document is provided with the "Video Application Reference Code", "Photo Application Reference Code" and "Music Application Reference Code".

Reference Sample Codes

- Video Application Reference Code
- Photo Application Reference Code
- Music Application Reference Code

Conventions

Codes

Source code and examples are indicated in the grey Courier New font.

Note, Caution

Note and caution are used to emphasize information.

The following samples describe when each is used.

NOTE

Contains information about something that is helpful to you.

CAUTION

Contains important information about something that you should know.

Abbreviations

The following table defines the abbreviations used in this document.

Abbreviation	Description		
RCU	Remote Control Unit		

Contents

1	Getting Started				
	1.1 Installing Sample Code	7			
	1.2 Checking on LG TV	7			
2	Screen Component Overscan Area				
	2.1 Layout of Overscan Area	9			
3	Reference Codes				
	3.1 Video Application Reference Code	12			
	3.2 Photo Application Reference Code	14			
	3.3 Music Application Reference Code	16			
Fig	gures				
	[Figure 1] Horizontal Layout	9			
	[Figure 2] Vertical Layout	9			
	[Figure 3] Main Page (homelist.html)	13			
	[Figure 4] Photo Application	15			
	[Figure 5] Main Page (homelist.html)	17			
Tab	bles				
	[Table 1] Structure of Video Application Reference Code	12			
	[Table 2] Structure of Photo Application Reference Code	14			
	[Table 3] Structure of Music Application Reference Code	16			

1 Getting Started

To use the sample code provided by LG, install the sample code and check it on LG TV set.

- 1.1 Installing Sample Code
- 1.2 Checking on LG TV

1.1 **Installing Sample Code**

Install the sample code provided by LG.

- If you do not have a web server or a web application server, install it.
- Go to the web-home folder of the web server. web-home indicates "web root", is not a folder name.
- 3 Make a folder under the web-home folder, for example "netcastsample", "netcastsamplevideo", or "netcastsamplephoto".
 - You can modify the folder name because it is not fixed.
- Extract the zip file in folder that you made in step 3.
- If the web server does not support "Auto deploy", the web server needs to be rebooted.
- Then, you can access "http://hostname:port/folderName/index.html" and can link with the NetCast menu on TV.

1.2 **Checking on LG TV**

You can add a new customized URL on the NetCast main menu in the sample TV set provided by LG. Add a new cell and link it to the URL that contains the sample code.

2 Screen Component Overscan Area

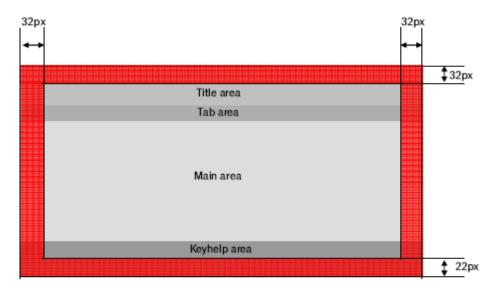
Overscan area is applied to all sample codes.

1.1 Layout of Overscan Area

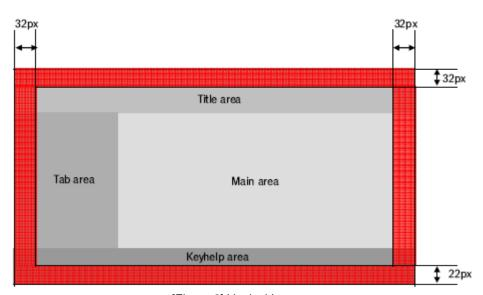
2.1 **Layout of Overscan Area**

Overscan area is applied to all sample codes.

Layout of overscan area is as follows.



[Figure 1] Horizontal Layout



[Figure 2] Vertical Layout

3 Reference Codes

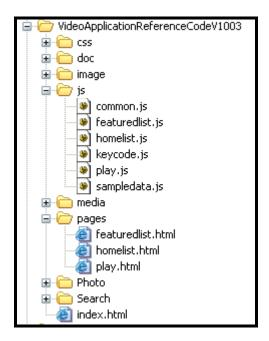
This chapter describes the reference codes for video application, Photo Application and Music Application.

- 3.1 Video Application Reference Code
- 3.2 Photo Application Reference Code
- 3.3 Music Application Reference Code

3.1 **Video Application Reference Code**

Structure of Video Application Reference Code 3.1.1

Video Application Reference code consists of the following structure.



[Table 1] Structure of Video Application Reference Code

Folder		File	Description
			Context Root
		index.html	Index page of Video application
	css		Cascading styles used by HTML pages
	Image		Images used by HTML pages
	js	keycode.js	NetCast browser's Remote Control Unit (RCU) KeyCode definition
		common.js	Common Javascript used by HTML Pages
VideoApplicati onReference		homelist.js	Javascript used by homelist.html (list data browse, menu control)
Code		featuredlist.js	Javascript used by featuredlist.html (list data browse, menu control)
		play.js	Javascript used by play.html (play control, vertical list data browse)
		sampledata.js	Sample data of this application
	media		Sample video
	pages	homelist.html	Main page of this application
		featuredlist.html	List data browse page
		play.html	Media play(control) page

Using Video Application Reference Code 3.1.2

Video Application Reference code is provided to help you better understand video streaming service. However, the sample video of this application has a static link, which should be considered during development.

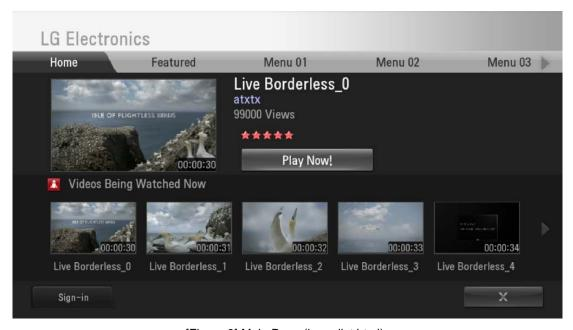
And this Application does not consist of dynamic pages, for example JSP, PHP.

For your management convenience, it is better to convert into dynamic page by adding server-side code. When you change this application for your needs, refer to the "LG Smart TV and Media product User Interface Guidelines" document. And if you need 'GUI-Resource', contact LG's GUI-Department.

Functional Details

- Normal RCU Support
- Pointing RCU Support
- Media control bar (play / pause / drag & play)
- Full Screen play
- Speed meter bar

Main Page (homelist.html) Screen Shot

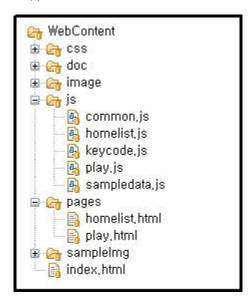


[Figure 3] Main Page (homelist.html)

3.2 **Photo Application Reference Code**

Structure of Photo Application Reference Code 3.2.1

Photo Application Reference code consists of the following structure.



[Table 2] Structure of Photo Application Reference Code

Folder		File	Description
			Context Root
		index.html	Index page of Photo Application
	css		Cascading styles used by HTML pages
	Image		Images used by HTML pages
	sampleImg		Sample images used by HTML pages
	doc		Document about this application (e.g., Version information)
WebContent	js	keycode.js	NetCast browser's Remote Control Unit (RCU) KeyCode definition
		common.js	Common Javascript used by HTML Pages
		homelist.js	Javascript used by homtlist.html
		play.js	Javascript used by play.html
		sampledata.js	Sample data of this application
	pages	homelist.html	Main page of this application
		play.html	Photo play(control) page

3.2.2 **Using Photo Application Reference Code**

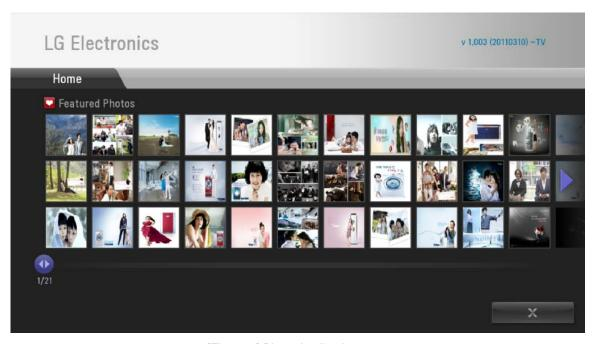
Photo Application Reference code is provided to help you better understand photo viewer service. Photo Application may have video memory issue. So, some pages that include many photos, have to use small resolution images, for example 'homelist.html'. Please keep in mind this point during development.

When you change this application for your needs, refer to the "LG Smart TV and Media product User Interface Guidelines" document. And if you need 'GUI-Resource', contact LG's GUI-Department.

Functional Details

- Normal RCU Support
- Pointing RCU Support
- Slide show play

Photo Application Screen Shot

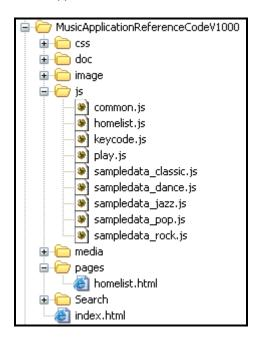


[Figure 4] Photo Application

3.3 **Music Application Reference Code**

Structure of Music Application Reference Code 3.3.1

Music Application Reference code consists of the following structure.



[Table 3] Structure of Music Application Reference Code

Folder		File	Description
			Context Root
	CSS		Cascading styles used by HTML pages
	doc		Document about this application (e.g., Version information)
	Image		Images used by HTML pages
	js	common.js	Common Javascript used by HTML Pages
		homelist.js	Javascript used by homelist.html
MusicApplication ReferenceCode		keycode.js	NetCast browser's Remote Control Unit (RCU) KeyCode definition
		play.js	Javascript used by music play
		sampledata_*.js	Sample data of this application
	media		Sample video
	pages	homelist.html	Main page of this application
	Search		Search Page
		index.html	Index page of Music application

Using Music Application Reference Code 3.3.2

Music Application Reference code is provided to help you better understand music streaming service. However, the sample music of this application has a static link, which should be considered during development.

And this Application does not consist of dynamic pages, for example JSP, PHP.

For your management convenience, it is better to convert into dynamic page by adding server-side code. When you change this application for your needs, refer to the "LG Smart TV and Media product User Interface Guidelines" document. And if you need 'GUI-Resource', contact LG's GUI-Department.

Functional Details

- Normal RCU Support
- Pointing RCU Support
- Media control bar (play / pause / drag & play)
- Speed meter bar

Main Page (homelist.html) Screen Shot



[Figure 5] Main Page (homelist.html)