

LG Smart TV

ENGLISH

Guidelines for App Icon and Screenshot





Home Entertainment Company LG Electronics, Inc.

Last updated on 13 July 2016

Cc	pyright		3	page
Αι	ıdience		4	page
1.	Introduction		5	page
2.	Icon Guidelin	es		
	2. 1. Design Sty	le	6	page
	2. 2. Using Colo	rs	7	page
	2. 3. Using Texto	ures	8	page
	2. 4. Content Ty	pe Indication	9	page
	2. 5. Description	n Length	10	page
	2. 6. Do's and D	on'ts	11	page
3.	Reference		14	page
Do	cument Revision I	History	18	page

Copyright © 2016 LG Electronics, Inc. All Rights Reserved.

Though every care has been taken to ensure the accuracy of this document, LG Electronics, Inc. cannot accept responsibility for any errors or omissions or for any loss occurred to any person, whether legal or natural, from acting, or refraining from action, as a result of the information contained herein. Information in this document is subject to change at any time without obligation to notify any person of such changes.

LG Electronics, Inc. may have patents or patent pending applications, trademarks copyrights or other intellectual property rights covering subject matter in this document. The furnishing of this document does not give the recipient or reader any license to these patents, trademarks copy rights or other intellectual property rights.

No part of this document may be communicated, distributed, reproduced or transmitted in any form or by any means, electronic or mechanical or otherwise, for any purpose, without the prio r written permission of LG Electronics, Inc.

The document is subject to revision without further notice.

All brand names and product names mentioned in this document are trademarks or registered trademarks of their respective owners.

Audience

This document is designed to help experienced computer application developers, experienced computer graphic designers and application store service providers.

For LG Smart TV Application Developers,

The tips for creating application icons and reference images are provided. Follow the general style principles below. when creating application icons or screenshots, it is recommended to use the examples and design concepts provided in the Guidelines. The included template (PSD file) will make it even easier and faster for you to create an application icon.

For LG Apps TV Service Managers,

To promote the brand identity of LG Apps TV, the manuals and required standards on maintaining consistency, and high quality of GUI design are provided.

With the Guidelines, ,managers can understand the concept of LG Apps TV, and set reasonable standards for evaluating the quality of app icons and screenshots that app developers submitted.

1. Introduction

Application icons allow users access to access to installed applications and start the applications on the Home Dashboard of LG Smart TV, TV Apps and My Apps screens.

Users can obtain information on each application and service providers by looking at app icons. Applications icons displayed on the screen can be also accessed by using the remote control.

Applications icons should be designed such that they serve their purpose well and help in improving the user experience for applications in which they are used. Icons also need to be visually attractive and well suited for a variety of user environments.

Home Dashboard



My Apps



App Icons



















TV Apps



App Info



2. 1. Design Style

The following rules must apply when designing an application icon.

Simple and Easy

Icons must be simple and easily recognizable even in distance. Also they should be constructed so anyone can understand.

Obvious and Clear

Icons should be easy to understand and contain metaphors with positive meanings focusing on their characteristics. For the legibility, text size must be carefully chosen.

Forward-Facing Square

Icons must fit in a rectangle specified in the Guidelines, All graphic elements should be facing forward in order to indicate the purpose of each icon effectively.



Simple and Easy



Obvious and Clear



Forward-Facing Square

2. 2. Using Colors

LG Smart TV app icons use a limited number of colors with appropriate contrast for better recognition Using dark or dull colors is not recommended.

Using oversaturated or bright colors is also not recommended as they may disturb the viewers.

The following list of colors is recommended for application icon design.




2. 3. Using Textures

LG Smart TV app icons should use well-known textures and patterns.

The following list of textures and patterns is recommended for application icon design.

Beveling effect will be reflected automatically during upload to web server (http://seller.lgtvapp.com/)



Guardian Music

2. 4. Content Type Indication

If multiple applications are provided by a single application provider, their icons can be classified by content type, such as music, photo, and video.

Guardian Cartoon

To classify content type, a simple image can be added in the icon as shown below.



Guardian Photo

White House Video

2. 5. Description Length


The icon title should contain a superficial description of the icon and should be displayed in one line with up to 10 characters.



Screen Resolution 1280x720



Maximum Length 10 letters



Description Font size 25point

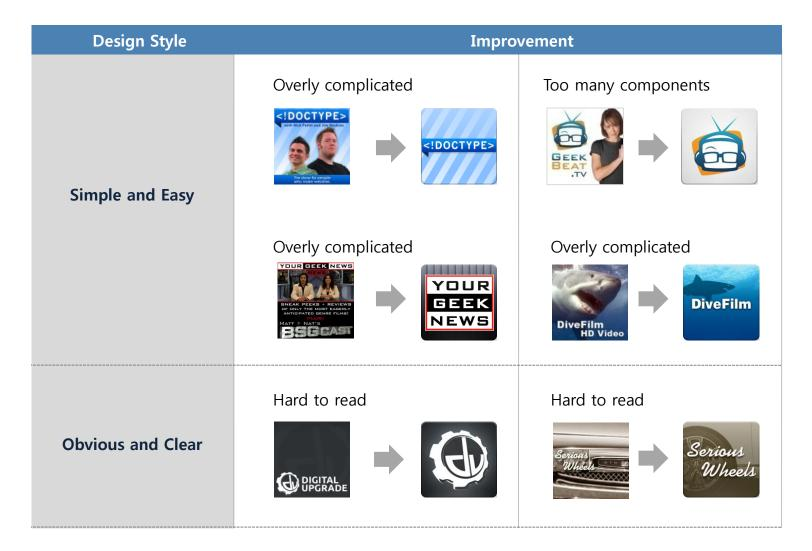
2. 6. Do's and Don'ts

Design Style	Improvement		
Simple and Easy	Overly complicated Tripleman Tripleman	Overly glossy Feroes	
Obvious and Clear	Not clear	Hard to read ERRIH- TOUCH.COT	
Forward-Facing Square	Inconsistent rounded corners THE WHITE HOUSE VASINOTON	Overly used 3D effect () () () () () () () () () (

2. 6. Do's and Don'ts

Design Style	Improvement		
Simple and Easy	Overly complicated	Overly complicated	
Obvious and Clear	Hard to recognize	Hard to read Insanctiffs Insa	
Forward-Facing Square	Inversely proportional to the aspect ratio MIGGS MIGGS MIGGS	Not a full square shape	

2. 6. Do's and Don'ts



Cont	Diamley/Decelution)	Location/Status)	Size		Format
Sort	Display(Resolution)	Location(Status)	Displayed size	Source size	Format
TV	Home Dashboard (1366*768)	Launcher bar icon 1,31 limite EDPM 2-1 EDS 10 Prenium TV Agg.	111 x 111 pixels	111x111 pixels	Maintain the size when Focused. PNG JPG GIF
	Home Dashboard (1366*768)	TV Apps Card 1.37 Instity E3 7/4 1.47 IASS 10 1.57 Instity E3 7/4 1.	96 x 96 pixels	96 x 96 pixels	
	My Apps (1280*720)	My Apps icon My	104 x 104 pixels	111x111 pixels	

Cont	Dianlay/recolution)	Location(Status)		Format	
Sort	Display(resolution)	Location(Status)	Displayed size	Source size	Format
TV	TV Apps (1280*720)	TV Apps icon TV Apps Lapt Lapt	104 x 104 pixels	111x111 pixels	Maintain the size when Focused. PNG JPG GIF
	App. Info App. downloading (1280*720)	App. Info / App. downloading	148 x 148 pixels	148 x 148 pixels	
	App. Info App. downloading (1280*720)	Installed Apps icon Account Setting The Tree of 18 Apps Forthand Apps Total 18 Apps Total 1	f 66 x 66 pixels	75 x 75 pixels	

Cont	Display(resolution)	Location(Status)	Size		Faunat
Sort			Displayed size	Source size	Format
Web	Main	Main icon True true care Savar Sava	75 x 75 pixels	75 x 75 pixels	PNG
	Mall main	Mall main icon	96 x 96 pixels	96 x 96 pixels	JPG
			75 x 75 pixels	75 x 75 pixels	GIF
	Detail info	Detail info	124 x 124 pixels	124 x 124 pixels	

Sort	Description	Location(Status)	Size	Format
TV	App. Info (1280*720)	App. Info	300 x 169 pixels	
Web	Site Main	TV area when you rollover an app icon Company Compa	446 x 238 pixels	JPG GIF
	Detail Info	App. Info	300 x 169 pixels	

Document Revision History

Date	Notes
2010-11-15	TV Apps Guideline V. 1.0 Released.
2010-11-24	TV Apps Guideline V. 2.0 Released.
2010-11-24	TV Apps Guideline V. 2.1 Released.
2011- 1- 7	TV Apps Guideline V. 3.0 Released.
2011- 1- 11	TV Apps Guideline V. 3.1 Released.
2011- 1- 17	TV Apps Guideline V. 4.0 Released.
2011- 1- 17	TV Apps Guideline V. 4.1 Released.
2016- 7- 13	TV Apps Guideline V. 4.2 Released. (Removed Seller Lounge related content.)